The Bond Fund of America®

Income

Class R-5E shares

RBFHX

Q2 fund fact sheet

Data as of June 30, 2025, unless otherwise noted.

Capital | american **GROUP**[®] | FUNDS[®]

Key facts	
Inception date	05/28/1974
CUSIP	097873780
Assets (millions)	\$94,058.7

Morningstar category

Expense ratio (gross)²

ABS

Credit card

Auto Ioan

Other 5

CMBS

Total

3 3 7	Bond
Key statistics	
Yield to worst (%)	4.7
12-month distribution rate (%) ¹	4.4
Effective duration (years)	6.1
Expenses (%)	

Intermediate Core

0.40

7.5

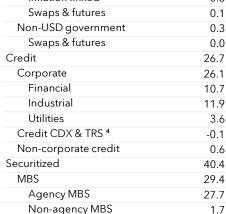
0.3

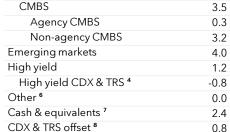
3.5

3.8

100.0

Fixed income sector breakdown (%)					
Government	24.5				
U.S. Treasuries and agencies ³	24.3				
Inflation linked	0.6				
Swaps & futures	0.1				





Key information

Objective:

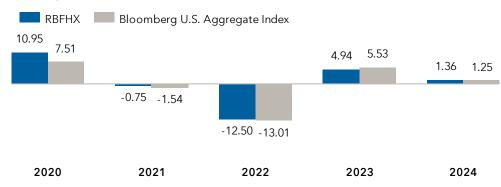
The fund's investment objective is to provide as high a level of current income as is consistent with the preservation of capital.

Distinguishing characteristics:

Taking a broadly diversified, high-quality approach, this core bond fund has the ability to invest in every sector of the bond market and pursue multiple sources of active return, with a limited percentage of below-investment-grade holdings. This approach may help diversify equity risk in a portfolio. The fund draws on our experience in managing U.S. core bonds since 1973 and a 90-year heritage of investing in U.S. markets.

Figures shown are past results and are not predictive of results in future periods. Current and future results may be lower or higher than those shown. Investing for short periods makes losses more likely. Prices and returns will vary, so investors may lose money. For current information and month-end results, visit american funds retirement.com.

Calendar-year total returns (%)



Investment results

Data for periods ended 06/30/2025 (%)	Cumulative total returns 9,10		Average annual total returns 9,11			turns ^{9,11}	
	3M	YTD	1Y	3Y	5Y	10Y	Lifetime
RBFHX at net asset value (NAV)	1.38	4.23	6.30	2.61	-0.25	2.15	6.90
Bloomberg U.S. Aggregate Index	1.21	4.02	6.08	2.55	-0.73	1.76	n/a
Morningstar Intermediate Core Bond Category Average	1.21	3.89	6.00	2.64	-0.50	1.70	6.18

Fund's annualized 30-day SEC yield (gross/net): 4.42/4.43 (at NAV as of 06/30/2025)

Investments are not FDIC-insured, nor are they deposits of or guaranteed by a bank or any other entity, so they may lose value.

Investors should carefully consider investment objectives, risks, charges and expenses. This and other important information is contained in the fund prospectuses and/or summary prospectuses, which can be obtained from a financial professional and should be read carefully before investing.

This material must be preceded or accompanied by a prospectus or summary prospectus for the fund(s) being offered.

The use of derivatives involves a variety of risks, which may be different from, or greater than, the risks associated with investing in traditional securities, such as stocks and bonds.

The return of principal for bond portfolios and for portfolios with significant underlying bond holdings is not guaranteed. Investments are subject to the same interest rate, inflation and credit risks associated with the underlying bond holdings.

Investing outside the United States involves risks, such as currency fluctuations, periods of illiquidity and price volatility. These risks may be heightened in connection with investments in developing countries.

Capital Group offers some funds in a range of share classes designed to meet the needs of retirement plan sponsors and participants. The different share classes incorporate varying levels of financial professional compensation and service provider payments.

Rating exposure (%)	
Fixed income	97.6
AAA/Aaa	9.0
AA/Aa	55.5
A	14.4
BBB/Baa	15.5
BB/Ba	2.1
В	0.1
CCC/Caa & below	0.0
Unrated	1.1
Other ¹³	0.0
Cash & equivalents ¹⁴	2.4

Bond ratings, which typically range from AAA/Aaa (highest) to D (lowest), are assigned by credit rating agencies such as Standard & Poor's, Moody's and/or Fitch, as an indication of an issuer's creditworthiness. For most funds, unless otherwise noted below, if agency ratings differ, a security will be considered to have received the highest of those ratings, consistent with applicable investment policies. Securities in the Unrated category have not been rated by any of the rating agencies referenced above; however, the investment adviser performs its own credit analysis and assigns comparable ratings that are used for compliance with applicable investment policies.

Top investment grade credit issuers	
(%) ¹²	
PG&E	1.2
Ford Motor	1.2
Edison International	0.8
Deutsche Bank	0.6
UBS Group AG	0.6
Hyundai Motor	0.6
JPMorgan Chase	0.5
Wells Fargo	0.5
Morgan Stanley	0.4
Goldman Sachs	0.4

There have been periods when the results lagged the index(es) and/or average(s). The indexes are unmanaged and, therefore, have no expenses. Investors cannot invest directly in an index.

Source: Bloomberg Index Services Limited. BLOOMBERG® is a trademark and service mark of Bloomberg Finance L.P. and its affiliates (collectively "Bloomberg"). Bloomberg or Bloomberg's licensors own all proprietary rights in the Bloomberg Indices. Neither Bloomberg nor Bloomberg's licensors approves or endorses this material, or guarantees the accuracy or completeness of any information herein, or makes any warranty, express or implied, as to the results to be obtained therefrom and, to the maximum extent allowed by law, neither shall have any liability or responsibility for injury or damages arising in connection therewith.

All Capital Group trademarks mentioned are owned by The Capital Group Companies, Inc., an affiliated company or fund. All other company and product names mentioned are the property of their respective companies.

Portfolios are managed, so holdings will change. Certain fixed income and/or cash and equivalents holdings may be held through mutual funds managed by the investment adviser or its affiliates that are not offered to the public.

Totals may not reconcile due to rounding.

Investment results assume all distributions are reinvested and reflect applicable fees and expenses.

When applicable, results reflect fee waivers and/or expense reimbursements, without which they would have been lower and net expenses higher. For more information on fee waivers and expense reimbursements, visit americanfundsretirement.com.

For the The Bond Fund of America share class(es) listed below, the investment adviser has agreed to waive a portion of fund expenses through the date(s) listed below, without which results would have been lower and net expenses higher.

• Class R-5E shares (expiration: 3/1/2026)

The investment adviser may elect at its discretion to extend, modify or terminate the waiver as of any noted expiration date. Please refer to the fund's most recent prospectus for details.

Certain share classes were offered after the inception dates of some funds. Results for these shares prior to the dates of first sale are hypothetical based on the original share class results without a sales charge, adjusted for typical estimated expenses.

• Class R-5E shares were first offered on 11/20/2015.

Results for certain funds with an inception date after the share class inception also include hypothetical returns because those funds' shares sold after the funds' date of first offering. View dates of first sale and specific expense adjustment information at capital group.com.

- 1. The distribution rate reflects the fund's past dividends paid to shareholders and may differ from the fund's SEC yield which reflects the rate at which the fund is earning income on its current portfolio of securities. The distribution rate reflects fee waivers and/or expense reimbursements in effect during the period. Without waivers and/or reimbursements, it would be reduced.
- 2. Expense ratios are as of each fund's prospectus/characteristics statement, as applicable, available at the time of publication.
- 3. Treasuries and agencies may include swaps and futures.
- 4. Portfolio market value reflect risk notional values. Risk notional is the value of the underlying asset at the current market price for a derivatives trade.
- 5. Asset-backed securities (ABS) "Other" may include collateralized home obligations, home equity, student loans and other uncategorized securities.
- 6. Sector breakdown "Other" may include equities, rights, warrants, preferreds, convertibles, forwards and FX (foreign exchange) options.
- 7. Includes cash, short-term securities, other assets less liabilities, and may include accrued income. It may also include investments in money market or similar funds managed by the investment adviser or its affiliates that are not offered to the public.
- 8. The offset represents positions within the portfolio used to offset risk and is -1 multiplied by the total of all notional values.
- 9. When applicable, returns for less than one year are not annualized, but calculated as cumulative total returns
- 10. YTD (year-to-date return): For the period from January 1 of the current year to the date shown or from inception date if first offered after January 1 of the current year.
- 11. Index and/or average lifetime is based on inception date of the fund.
- 12. The information shown does not include cash and cash equivalents. This includes shares of money market or similar funds managed by the investment adviser or its affiliates that are not offered to the public.
- 13. Rating exposure "Other" may include equities, rights, warrants, preferreds, convertibles, forwards and FX (foreign exchange) options.
- 14. Includes cash, short-term securities, other assets less liabilities, and may include accrued income. It may also include investments in money market or similar funds managed by the investment adviser or its affiliates that are not offered to the public.

Capital Client Group, Inc.

This content, developed by Capital Group, home of American Funds, should not be used as a primary basis for investment decisions and is not intended to serve as impartial investment or fiduciary advice.

© 2025 Morningstar, Inc. All Rights Reserved. Some of the information contained herein: (1) is proprietary to Morningstar and/or its content providers; (2) may not be copied or distributed; and (3) is not warranted to be accurate, complete or timely. Neither Morningstar, its content providers nor Capital Group are responsible for any damages or losses arising from any use of this information. Past performance is no guarantee of future results. Information is calculated by Morningstar. Due to differing calculation methods, the figures shown here may differ from those calculated by Capital Group.

Bond Statistic Average Yield to Worst: Lower of Yield to Maturity or the bond's total return if put or call options are exercised prior to maturity but no default occurs. Total Return Swap: A total return swap (TRS) is a contract between a total return payer and total return receiver. The payer usually pays the total return of agreed security to the receiver and receives a fixed/floating rate payment in exchange. The agreed (or referenced) security can be a bond, index, equity, loan, or commodity. Bond Statistic Effective Duration in Years: Effective duration is a duration calculation for bonds that takes into account that expected cash flows will fluctuate as interest rates change. Distribution Rate 12-Month: The income per share paid by the fund over the past 12 months to an investor from dividends (including any special dividends). The distribution rate is expressed as a percentage of the current price. Credit Default Swap Index: The credit default swap index (CDX) is a benchmark financial instrument made up of credit default swaps (CDS) that have been issued by North American or emerging markets companies. Credit default swaps act like insurance policies offering a buyer protection in case of the borrower's default. Yield Annualized 30-Day SEC: The 30-day SEC yield reflects the rate at which the fund is earning income on its current portfolio of securities calculated according to the standardized SEC formula; when applicable, it reflects the maximum sales charge. If shown, a net yield reflects fee waivers and/or expense reimbursements in effect during the period. Without waivers and/or reimbursements, the yield would be reduced. Gross yield does not adjust for any fee waivers and/or expense reimbursements in effect. Morningstar Category: In an effort to classify funds by what they own, as well as by their prospectus objectives and styles, Morningstar developed Morningstar Categories. While the prospectus objective identifies a fund's investment goals based on the wording in the fund prospectus, the Morningstar Category identifies funds based on their actual investment styles as measured by their underlying portfolio holdings (portfolio and other statistics over the past three years). Bloomberg U.S. Aggregate Index: Bloomberg U.S. Aggregate Index represents the U.S. investment-grade fixed-rate bond market. This index is unmanaged, and its results include reinvested dividends and/or distributions but do not reflect the effect of sales charges, commissions, account fees, expenses or U.S. federal income taxes.